WELCOME

Village Attachment of FTP for ASOs

Development & Welfare Programs
&

Participatory Rural Appraisal/Participatory Learning & Action: Application to Village Visit

Dr.K.Tirupataiah,IFS (R)
Chief Consultant (Trg)





Outline of Briefing

- Welcome
- Introduction to the Institute
- Development approaches
- Participatory Approaches
- Village attachment
 - Objectives
 - Report writing
 - General instructions
 - Teams and villages
 - Logistics including finances





Dr.MCR HRD Institute of Telangana

- Established in 1976
- Apex Nodal institute for the state
- FC/SFC for AIS &CCS since 2008
- ISTM/ASOs training since 2013-14
- Average 170-200 trainings per year covering around 6000-7000 employees





Development Approaches

- Area Development-Community needs
 - Community infrastructure-road, water, agriculture
- People Development-Group/individual needs
 - Houses, employment, pensions,





Objectives of Village Attachment

- To explain the dynamics of <u>socio-economic and political</u> situation that exists in a village
- To describe the problems and difficulties experienced by the rural people, especially <u>BPL families</u> and landless labourers
- To describe the level of participation of <u>women</u> in socioeconomic and political activities
- To analyze <u>changes</u> that occurred in the village in terms of quality of life and impact of devt &welfare programs



How do you collect data from primary source?

- Tools
- Advantages/Disadvantages





What could be alternate ways of collecting primary date?

- Tools
- Advantages/Disadvantages





Plenary discussion

- What <u>dimensions</u> of data could be collected in formal methods?
- What <u>dimensions</u> of data would be required for planning & action?





Plenary discussion

- Geospatial
- Time
- Relational





Evolution of Process

- Rapid Rural Appraisal(RRA) late 70s to early 80s
- Participatory Rural Appraisal (PRA) early 90s-early 2000s
- Participatory Learning and Action (PLA) early 2000s on





Some Institutions

- MYRADA
- OUTREACH
- PRAXIS
- PRIA





Application

- Agriculture
- Forestry
- Rural Development
- Health
- Education





Uniqueness of PRA/PLA

Collection

Analysis

Planning

Action

From

With

For

By

People

Our Role: Facilitator





PRA/PLA Principles

- Optimal ignorance
- Triangulation
- Visualization-Verbalization-Documentation





PRA/PLA Tools

S.No	Dimension	Tools	Output
1	Geospatial	Transect Walk	Resource Map Social Map
2	Time	Timeline	Trends Seasonality
3	Relational	Paired ranking	Priority
		Wealth ranking	Poverty assessment
		Venn Diagram	Service levels





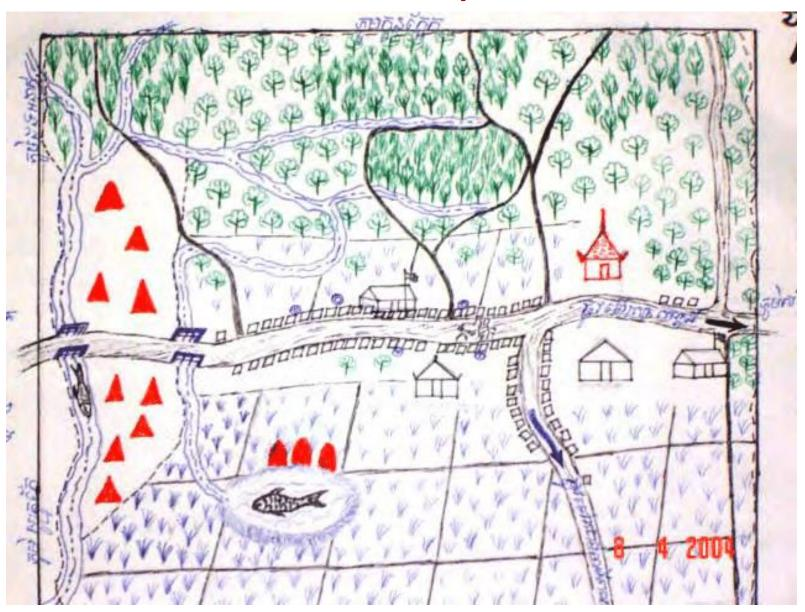
Geospatial: Transect Walk

What	A random walk in the village surroundings	
Why	To understand status of resources	
When	Early Morning	
Where	Village surroundings including habitation	
By whom	Villagers and facilitators	
How	Inform in advance, gather at one place, go in path generally used by villagers, observe, seek & note information on status of resources, people, institutions,	
Keep in mind	Ask open questions, don't hurry up, one at a time, let questions flow one to the other, distribute roles Dr. Marri Channa Reddy Human Resource Development Institute of Telangana	

Geospatial: Resource Map

What	Mapping data collected in transect walk outside habitation
Why	To display resources and their status
When	Preferably evenings
Where	Village common point or School
By whom	Villagers and facilitators
How	Inform in advance, gather, facilitator explains the purpose, lead if required, hand over, observe triangulation, note
Keep in mind	Ensure those who came for transect walk are present, lead to overcome initial hesitation, Cross check with noting from transect walk, discuss reasons for status the line of Telangana

Resource Map



Geospatial: Social Map

What	Mapping data collected within the habitation	
Why	To understand status of human resources	
When	Preferably in the evening	
Where	Common place, school, EWS Colony	
By whom	Villagers and facilitators	
How	Explain, lead if required, map houses, DW facility, institutions, etc; identify households with welfare/development needs	
Keep in mind	Ensure those who came for transect walk are present, lead to overcome initial hesitation, Cross check with noting from transect walk, discuss reasons for status Dr. Marri Channa Reddy Human Resource Development	



Time: Trend Analysis/Timeline

What	Tool to capture significant events in the village		
Why	To find out development trend in the village		
When	Preferably in the evening		
Where	Common place, racha banda		
By whom	Villagers and facilitators		
How	Explain, involve as many elders as possible, ask open questions, don't rush, allow for random recollection, triangulation, let discussion happen		
Keep in mind	Give enough time to respond, triangulate and confirm, don't insist on exact day/year, at the end ask if devt speed is ok? Dr. Marri Channa Reddy Human Resource Development Institute of Telangana		

Time

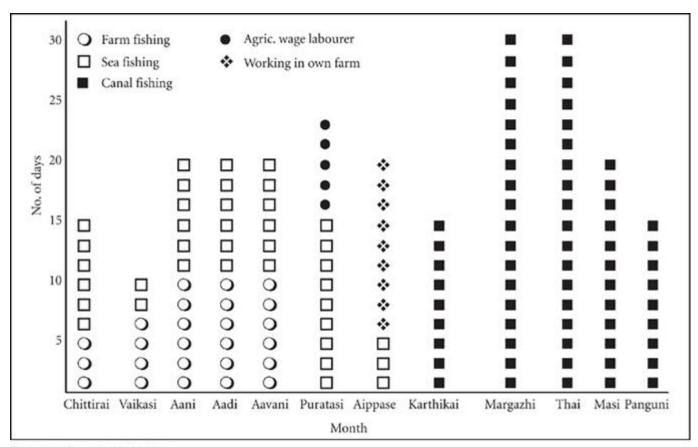
YEAR/Event	Development

Time/PLA: Seasonality

What	Tool to capture seasonal changes
Why	To find out time for interventions
When	Any time,
Where	preferably in field
By whom	Villagers and facilitators
How	Explain, ask open questions, don't rush, allow for Indian calendar months, Ensure comparison over months as large/small, long/short etc
Keep in mind	Choose an activity for seasonality-employment, health issues, crops, etc



Seasonality



Source: Selvam et al. (2003).

Relational: Paired ranking

What	Tool to capture choice between competing issues
Why	To come up with Priority of issues
When	Any time,
Where	Any common place
By whom	Villagers and facilitators
How	Explain, help identify 5-6 issues/needs, taking two issues/needs at a time, let comparison be made and at the end, come up with rank for all items
Keep in mind	Take time for identifying issues, give time for comparison, note reasons for choice/less rank



Relational: Paired ranking

Issue	Need score	Practicability score	Total score
1			
2			
3			
4			

Relational: Wealth ranking

What	Tool to capture relative well being
Why	To assess families requiring govt assistance
When	Any time,
Where	Any common place
By whom	Villagers and facilitators
How	Explain, use social map to identify families, use SEEDS to identify HHs, let triangulation happen, explain criteria if required
Keep in mind	Take one aspect-poverty, old age persons, widows, PWD; Note discussion on relative ranking of HHs and seek information on how schemes are reaching





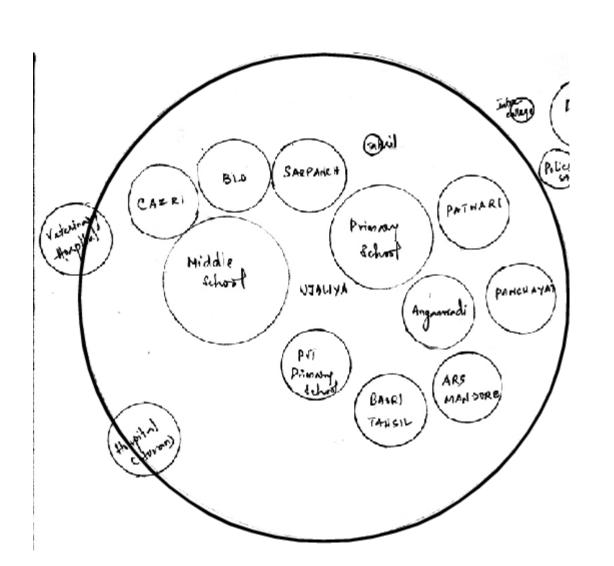
Participatory Rural Appraisal (PRA) and Participatory Wealth Ranking (PWR) Criteria (excerpt)

Criteria	Poorest of the Poor	Poor	Better off Poor
House	Cottage (9-24 m ²)	Wooden house with leaf wall and roof (25-45 m ²)	Wooden house with leaf wall and zinc roof (48-60 m ²)
Draft animals	None	1-2	2-4
Cattle	None	1	2-3
Pig	None	1	2
Poultry	2-5	6-10	More than 10
Agricultural land (ha)	None	0.25ha	0.5 ha
Home land (m2)	20-100 m ²	101-300 m ²	301- 500 m ²
Main source of income	Sell labor	Rice production and sell labor	Rice production
Other source of income	None or non- timber	Farming and non-timber	Farming and non- timber
Food Lack of fo		Lack of food 3 - 6 months	Just enough food



Relational: Venn Diagram

What	Tool to capture relative service levels of institutions	
Why	To assess functioning of institutions	
When	Any time,	
Where	Any common place, institution	
By whom	Villagers and facilitators	
How	Explain, use chart circles, explain what size means and closeness/distance means, ask for list of institutions, ask them to symbolically depict institution on circle, put people circle in the center,	
Keep in mind	observe, note reasons being discussed for closeness/distance of an institution, ask for incidents for the reasons Dr. Marri Channa Reddy Human Resource Development Institute of Telangana	



Day-wise activity

S.No	Day/Date	Activity	Remarks
1	28-08-23	Dep. to districts	
	Monday	Briefing at districts	
		Travel to villages	
		Halt/prepare for next day	
2	29-08-23	Visit Gram Panchayat	
	Tuesday	Collect data-geography, demography, poverty, MGNREGS, SHGs, devt/welfare programs	





Day-wise activity

S.No	Day/Date	Activity	Remarks
3	30-08-23	Visit VO/SHGs, products	
	Wednesday	interactions	
		Visit MGNREGS wage seekers on site, visit works, interaction	
		Time line, seasonality	
4	31-08-23	Transect walk, village walk	
	Thursday	See changes, impacts	
		Visit institutions	





Day-wise activity

S.No	Day/Date	Activity	Remarks
5	01-09-23	Report writing	
	Friday	Presentation to GP	
		Travel to Districts	
		Presentations at district	
		Return to Dr.MCR HRDIT	





Report Writing

- Village description
- Demography
- Socio-economic life
- Use format
- Presentation on return





General Instructions

- Wear formal dress
- Interactions to be learning oriented
- No fault finding or audit
- Carry amount for living expenses
- Maintain discipline and decorum
- Consumption of ------





Suggested items to be carried

- Note book/pen
- Lock & key
- Torch/mobile with charger
- Small rucksack/side bag
- Medicines
- Cap/rain coat/umbrella
- Comfortable footwear
- One pair of formal dress
- toiletries





Development Approaches

Flagship programs of GoI and Telangana

Handout





Some Traps

- You are "VIP"
- You Sit "UP"
- You deserve "services"
- You should not "work hard", take easy way





Some Traps



References

- Participatory Rural Appraisal: Principles, Methods and Application, By:N. Narayanasamy, SAGE Publications India Pvt Ltd, 2009
- PRA- Directorate of Forests, WB Govt.
- PRA Tool Box by FAO
- PRA: Rapid, Relaxed and Participatory by Robert Chambers





THANK YOU FOR YOUR ATTENTION Any Questions?



